







Comparator Function Improves Work Efficiency

- Identify the Insulation and Low Resistance Conditions with the PASS/FAIL Icon
- FAIL Alert with Red LCD and Audio Buzzer

Stable Digital Readings are Easy to Read






Make measurements safely and efficiently with a digital insulation resistance meter

Comparator function provides PASS/ FAIL decisions at a glance

- Compare measured values to pre-set reference values to generate a pass or fail judgment with the Comparator function. (also pair with insulation resistance measurement and low-resistance measurement)
- Stable display delivers quick and easy-to-read results, increasing work efficiency.

Instantaneous judgment

The insulation testers deliver results as soon as the test lead makes contact, letting you finish your work rapidly similar to a continuity check.



In some cases, the capacitance component may prevent a judgment from being made until charging completes

Identify PASS/FAIL using light and sound

The insulation testers give you pass/ fail results using a beeping sound, LCD light, and indication right on the test lead with remote control switch 1, letting you check for insulation integrity without needing to look at the instrument.

PASS

When the measured value is greater than or equal to the reference value*2

Short beep





No change

When the measured value is less than the reference value*2

Continuous tone

*1 Standard with the IR4056-21 *2 Insulation resistance measurement





NEW IR4058 only

Smooth measurement and data recording with Bluetooth wireless technology

- Measured values held on the display are sent immediately to a smartphone or tablet via Bluetooth® wireless technology.
- Easily manage measured data and create simple PDF reports in the field.





GENNECT Cross specifications

Interface	Bluetooth® 4.0LE
Communication distance	5 m (line of sight)
Supported Android™ devices	Android™ 4.3 or later (Bluetooth® low energy enabled devices)
Supported iOS devices	iOS 10 or later (Bluetooth® low energy enabled devices)

*The Bluetooth*word mark and logos are registered trademarks owned by Bluetooth SIG, Inc. and any use of such marks by HIOKI E.E. CORPORATION is under license.

*Andraid, Google Play and the Google Play logo are trademarks of Google Inc.

-snarous, voogse rug ann ne voogse rug vog are runemarss y voogse me.
''''(ViS s a registered rademark of Cisco Technology, Inc. ando vits affiliates in the United States and certain other countries.
''I'hone, I'led, I'led mini, I'led Pro and I'Pod touch are trademarks of Apple Inc.
''Apple and the Apple logo are trademarks of Apple Inc. App Store is a service mark of Apple Inc.
''Microsof, Windows, Windows Vista, and Excel are either registered trademarks or trademarks of Microsof Corporation in the United States an

8715 Mesa Point Terrace San Diego, CA 92154

Toll Free: 1.866.363.6634 Tel: 1.619.429.4545 Fax: 1.619.374.7012

Email: sales@calright.com http://www.calright.com

Designed for safety and peace of mind Featuring improved convenience and ease of use

DROP PROOF



Built tough to withstand a 1-meter drop onto a concrete floor.


MEASURE key

Press to measure insulation resistance.

Release to hold the measured value

AC/ DC voltage measurement (With AC/ DC automatic detection function)

Use as a tester replacement thanks to DC voltage measurement functionality, which is useful in applications involving solar power and electric vehicles (EVs).





200 mA grounding line continuity check function

The Insulation testers can perform EV and HEV continuity checks as well as resistance measurement of safety conductors in building electrical equipment as defined by IEC 60364.





-----i IR4056-20

Safety-oriented double-action

500 V/1000 V range only



Set the function key to either 500 V or 1000 V.



Press the flashing "RELEASE" key.

Integrated hard case with sliding cover



Easy-to-see LCD

An FSTN LCD ensures the instrument's display is easy to read from any angle.

Backlight (White LED)

A backlight lets you work in dark or poorly lit locations.



Effective maximum display value

A ">" mark is displayed when the measured value is greater than the effective maximum display value for the function in

Featuring Bluetooth® wireless technology (IR4058)

Bluetooth® wireless technology functionality can be switched on or off. Send data to a mobile device to be saved.







IR4056-20 | Economic model IR4056-20: With L9787 IR4056-21 IR4056-21: With L9788-11

Economic model

(Not CE marked)

5 ranges 50/125/250/500/1000 V	Rated output voltage (DC)	5 ranges 50/125/250/500/1000 V
1	Voltage mea- surement	✓
1	Low resistance measurement	✓
Approx. 0.8 s	Comparator judgment result response time	Approx. 0.3 s
1	200 mA continuity	√
-	Bar graph	1
-	Displaying 1-min.Values	✓

Bar graph for visual judgments IR4057-20 High-speed model



IR4057-20 IR4058-20 **Functionality**

TEST LEAD L9787



Bar graph

Bluetooth®

Useful in determining compliance of circuits with a large capacitance component, for example solar panels, due to the ability to illustrate charging status behavior.

✓ (IR4058)

Displaying 1-min.Values

The instruments automatically hold the measured value being displayed 1 min. after the start of measurement (the 1 min. value).

This functionality is convenient when you need to measure targets that include a capacitance component.



TEST LEAD WITH

8715 Mesa Point Terrace San Diego, CA 92154 Toll Free: 1.866.363.6634 Tel: 1.619.429.4545 Fax: 1.619.374.7012 Email: sales@calright.com http://www.calright.com

Specifications Accuracy guaranteed for 1 year, Post-adjustment accuracy guaranteed for 1 year, Product warranty period for 3 years

Insulation resistance measurement

Rated output voltage (DC)	50 V	125 V	250 V	500 V	1000 V
Effective maximum indicated value	100 MΩ	250 MΩ	500 MΩ	$2000~\mathrm{M}\Omega$	4000 MΩ
1st effective measuring range $[M\Omega]$	0.200 to 10.00	0.200 to 25.0	0.200 to 50.0	0.200 to 500	0.200 to 1000
Accuracy	±2 % rdg. ±2 dgt.				
2nd effective measuring range $[M\Omega]$	10.1 to 100.0	25.1 to 250	50.1 to 500	501 to 2000	1010 to 4000
Accuracy	±5 % rdg.				
Other measuring range $[M\Omega]$	0 to 0.199				
Accuracy	±2 % rdg. ±6 dgt.				
Lower limit resistance value to maintain nominal output voltage	0.05 ΜΩ	0.125 ΜΩ	0.25 MΩ	0.5 ΜΩ	1 ΜΩ

Test leads with sleeves When measuring in a CAT III environment, be sure to attach the sleeve to the test leads. When the CAT (measurement category) rating of the main unit is lower than that of test leads, the CAT of the main unit takes precedence. Sleeves can be removed.

Basic specifications

Badio opcomoditorio				
Indicator	Semi-transmissive FSTN LCD, Positive backlight			
Functions	Live circuit indicator, Automatic electric discharge, Automatic DC/AC detection, Comparator, Built-in battery power indicator etc.			
IR4057/ IR4058 functions	Bar graph, Displaying 1-min. values			
Power supply	LR6 alkaline battery × 4			
Continuous operating time	Approx. 20 hours (Comparator off, backlight off, 500 V range, no load, Bluetooth® off)			
Auto power save	The power will go off automatically 10 minutes after the last operation			
Operating temperature and humidity	-25 to 40°C (-13 to 104°F) 90% rh or lower (non-condensating) 40 to 65°C (104 to 149°F), at 65°C and below relative with linear decrease up to 25% rh			
Storage temperature and humidity	-25 to 65°C (-13 to 149°F) 90% rh or lower (non-condensating)			
Maximum rated voltage to earth	600 V AC/DC, Measurement category III, Anticipated transient overvoltage: 6000 V			
Dustproof and waterproof	IP40 (EN60529)			
Standards	EN61326 (EMC), EN61557-1/-2/-4*1/-10			
Drop proof	On concrete: 1 m			
Dimensions	Approx. 159W × 177H × 53D mm (6.26"W × 6.97"H × 2.09"D) (excluding protrusions)			
Mass	IR4056-20/ IR4056-21: Approx. 600 g (21.2 oz) IR4057-20/ IR4058-20: Approx. 640 g (22.6 oz) (including battery, excluding test lead)			

^{*1} Subclause 4.3 of Part 4 (interchanging of test leads) is not applicable when L9788-10 is used.

Voltage measurement

voltage measurement						
DC	Display range (Auto range)	4.2 V	42 V	420 V	600 V	
V	Accuracy	±1.3 % rdg, ±4 dgt. *2				
	Display range (Auto range)	420 (Minimum indica		600 V		
AC V	Accuracy	±2.3 % rdg. ±8 dgt. *2				
V	Measurement principles	Average responding type				
	Frequency range	50/ 60 Hz				
	/ DC automatic etection range	AC detected at 30 V or greater (50/60 Hz) (Pulsating currents with an overlapping AC component of 30 V or greater are detected as AC)				
	Effect of temperature	$\label{eq:measurement} \begin{tabular}{ll} Measurement accuracy per 1°C} \times 0.1 \\ (Applicable to the operating temperature range other than 18 to 28°C) \\ \end{tabular}$				
12.7						

^{*2} Ranges in excess of 600 V are outside the accuracy guarantee.

Low resistance measurement

Display range (Auto range)	10 Ω	100 Ω	1000 Ω
Maximum indicated value	10.00 Ω	100.0 Ω	1000 Ω
Resolution	0.01 Ω	0.1 Ω	1 Ω
Accuracy (after zero adjustment)	0 to 0.19 Ω: ±3dgt. 0.20 to 10.00 Ω: ±3%rdg. ±2dgt.	±3%rdg	. ±2dgt.
Measuring current	200 mA or more (at 6 Ω or less) (Display value before zero adjustment	:)	
Overload protection	600 VAC (10s, using fuse)		

Model: INSULATION TESTER IR4056

Model No. (Order Code) (Note)

IR4056-20 (Economic model)

IR4056-21 (Economic model, Not CE marked)

Model: INSULATION TESTER IR4057 Model No. (Order Code) (Note)

IR4057-20 (High-speed model)

Model: INSULATION TESTER IR4058

Model No. (Order Code) (Note)

IR4058-20 (High-speed model, built in Bluetooth® wireless technology)

Accessories (IR4056-20, IR4057-20, IR4058-20)

TEST LEAD L9787



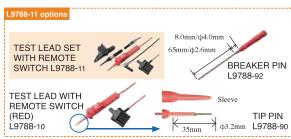
Neck strap Instruction manual LR6 alkaline battery × 4

Accessories (IR4056-21)

TEST LEAD SET WITH REMOTE SWITCH L9788-11



Neck strap Instruction manual LR6 alkaline battery × 4 **Options** Shared options 22mm/\phi3.7m MAGNETIC ADAPTER 9804-02 48mm/φ2.6mn BREAKER PIN Attaches to the tip of cord, black ×1, φ11 mm (0.43 in)



The Bluetooth word mark and logos are registered trademarks owned by Bluetooth SIG, Inc. and any use of such marks by HIOK1 E.E. CORPORATION is under license. Note: Company names and Product names appearing in this catalog are trademarks or registered trademarks of various companies.

