# **Dual Channel Function/Arbitrary Waveform Generators** 4060 Series



The 4060 Series Dual Channel Function/Arbitrary Waveform Generators are capable of generating stable and precise sine, square, triangle, pulse, and arbitrary waveforms. With an easy-to-read color display and intuitive user interface with numeric keypad, these instruments offer plenty of features including linear/logarithmic sweep, built-in counter, extensive modulation and triggering capabilities, a continuously variable DC input and output allows users to synchronize offset, and a high performance 14-bit, 500 MSa/s arbitrary waveform generator.

Easily create custom arbitrary waveforms using the the phase of both output channels can be included waveform editing software or use any of synchronized conveniently with the push of the 36 built-in predefined arbitrary waveforms. Up a button. to 8 user-defined 512-kpt arbitrary waveforms and 24 user-defined 16-kpt arbitrary waveforms can be saved to the instrument. Additionally, the included LabVIEW™ drivers allow users to

conveniently load and save .CSV or text file data directly into the arb memory without having to usewaveform generation capabilities. waveform editing software.

Extensive modulation capabilities include amplitude and frequency modulation (AM/FM), double sideband amplitude modulation (DSB-AM), amplitude and frequency shift keying (ASK/FSK), phase modulation (PM), and pulse width modulation (PWM).

The standard external 10 MHz reference clock their instrument with another generator. This feature is typically not found in function generators at this price point. Additionally,

These versatile function/arbitrary waveform generators are suitable for education and other applications that require high signal fidelity, a variety of modulation schemes, or arbitrary


Model	4063	4064	4065
Sine frequency range	1 μHz – 80 MHz	1 μHz – 120 MHz	1 μHz – 160 MHz
Square frequency range	I μHz – 40 MHz	I μHz – 50 MHz	

#### Features & Benefits

- 14-bit, 500 MSa/s, 512k point (Ch2 only) arbitrary waveform generator
- Two independent channels with one-button synchronization
- Generate sine waves up to 160 MHz
- Large 4.3-inch LCD color display
- Linear and logarithmic sweep
- AM/DSB-AM/ASK/FM/FSK/PM/PWM modulation functions
- Variable DC offset
- Adjustable duty cycle
- Internal/external triggering
- Gate and burst mode
- 36 built-in predefined arbitrary waveforms
- Store/recall up to 10 instrument settings and 32 user-defined arbitrary waveforms (8 x 512 kpts, 24 x 16 kpts)
- Built-in counter
- USB device port (USBTMC-compliant) and front panel USB host port
- GPIB connectivity with optional USB-to-GPIB
- Arbitrary waveform editing software included
- Short circuit output protection
- LabVIEW™ drivers available




### Front panel



#### Intuitive user interface

Easily adjust all waveform parameters using the intuitive menu-driven front panel keypad with dedicated channel selection keys, numeric keypad, and rotary control knob. Connect your USB flash drive to the USB host port to quickly save and recall instrument settings and waveforms.

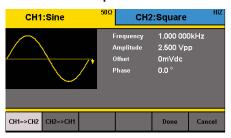
## Rear panel





### Flexible operation

#### **Dual channel output**



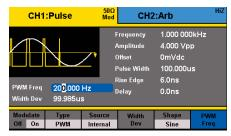
Save time with the 4060 Series' two independent channels to output synchronous signals. With a push of a button, all waveform parameters can be quickly copied between channels to set up identical output signals. Phase between channels can also be adjusted from the front panel.

#### Arbitrary waveform generation

CH1	:Arb		50Ω	ı	CH2	:Sine		HiZ
ExpFal	I ExpR	ise	Log	Fall	Lo	gRise		Sqrt
X^2	Sind	9	Gaus	sian	Dic	orentz	H	aversine
Lorent:	z Gausp	uls	Gmon	opuls				
Common	Math	Pr	oject	Winf Trian		Done		Cancel

All models in the 4060 series provide non-volatile memory to create, store, and recall up to 24 different 16-kpt arbitrary waveforms and up to 8 different 512-kpt arbitrary waveforms. Users can also output any of the 36 built-in predefined arbitrary waveforms.

#### Wide variety of modulation schemes



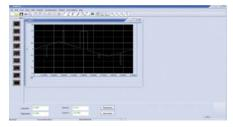
These instruments are capable of many different types of modulation for various applications. Modulate your waveforms with AM, DSB-AM, FM, PM, ASK, FSK, and PWM modulation schemes.

#### Synchronization and external triggering



Use the external 10 MHz clock input and output to synchronize your signals to a master time base. The Sync output generates a TTL pulse for synchronization to a channel's frequency. An external trigger BNC connector is also available for inputting or generating a trigger signal.

#### Generate waveforms with ease



The provided waveform editing software can be used to create point-by-point arbitrary waveforms via freehand or waveform math functions. A standard USB interface on the rear panel allows users to easily interface with a PC to load these arbitrary waveforms into the instrument. The front panel also offers a convenient USB host port for connecting your USB flash drive to save/recall instrument settings and waveforms.

#### Easy-to-read color display

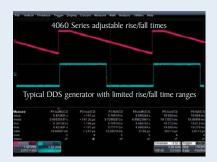


Large 4.3" color display shows the currently selected channel and all relevant parameters.

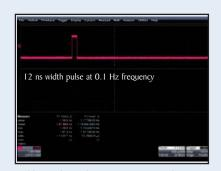
## Advanced pulse generator



For applications requiring high signal integrity and edge stability, the 4060 Series can generate pulses with a low cycle-to-cycle jitter of < 100 ps.



Capable of setting edge times within a large range, the 4060 Series can generate pulses with minimum rise/fall times of 6 ns and maximum rise/fall times of 6 seconds...



Unlike traditional DDS generators, the 4060 Series has the capability to output a rapid pulse at very low frequencies. Duty cycle can be set to as low as 0.0001%.



## Specifications

Model	4063	4065			
Channels		2			
Frequency Characteristics					
Sine	1 μHz – 80 MHz	1 μHz – 120 MHz	1 μHz – 160 MHz		
Square			50 MHz		
Triangle, Ramp		I μHz – 4 MHz			
Pulse	1 μHz – 20 MHz	1 μHz – 30 MHz	1 μHz – 40 MHz		
Gaussian Noise (-3 dB)		100 MHz			
Arbitrary	1 μHz – 20 MHz	1 μHz – 30 MHz	1 μHz – 40 MHz		
Accuracy	± 2 ppm (1 year)				
Resolution	ΙμΗz				
Arbitrary Characteristics					
Built-in Waveforms		36			
Waveform Length	Ch1: 16,000 points, Ch2: 512,000 or 16,000 points				
Vertical Resolution	14 bits				
Sampling Rate	500 MSa/s				
Minimum Rise/Fall Time	6 ns (typical)				
Jitter (pk-pk)	2 ns (typical)				
Non-volatile Memory Storage	8 x 512 kpts waveforms and 24 x16 kpts waveforms				
Output Characteristics					
Amplitude Range (into 50 $\Omega$ )	I mVpp − 10 Vpp, ≤ 40 MHz I mVpp − 5 Vpp, ≤ 100 MHz I mVpp − 1.5 Vpp, ≤ 160 MHz				
Amplitude Resolution	up to 4 digits				
Amplitude Accuracy (100 kHz)	± (0.3 dBm + 1 mVpp)				
Amplitude Flatness (relative to 100 kHz Sine, 1 Vpp)	$\leq$ 10 MHz $\pm$ 0.2 dB $\leq$ 80 MHz $\pm$ 0.5 dB $\leq$ 160 MHz $\pm$ 0.8 dB				
Cross Talk		< -65 dBc			
Offset Range (DC)	$\pm$ 5 V into 50 $\Omega$ $\pm$ 10 V into open circuit				
Offset Resolution		up to 4 digits			
Offset Accuracy	$\pm$ (  offset setting value   x 1% + 1 mV)				
Output Impedance	50 Ω, high impedance				
Output Protection	short-circuit protection				
Waveform Characteristics					
Harmonic Distortion (Sine)	DC – 1 MHz, < -54 dBc 1 MHz – 10 MHz, < -46 dBc 10 MHz – 100 MHz, < - 35 dBc 100 MHz – 160 MHz, < -26 dBc				
Total Harmonic Distortion (Sine)		DC - 20 kHz at 1 Vpp, < 0.2 %			
Spurious (non-harmonic)	DC – 1 MHz, < -70 dBc 1 MHz – 10 MHz, < -65 dBc				
Phase Noise	100 kHz offset, - 116 dBc/Hz (typical)				
Rise/Fall Time (Square)	< 8	ns (10 % - 90 %) at full amplitude into	50 Ω		
Variable Duty Cycle (Square)	20% - 80% to 10 MHz 40% - 60% to 40 MHz 50% > 50 MHz				
Asymmetry (50% duty cycle)	19	6 of period + 5 ns (typical, 1 kHz, 1 Vp	op)		
Jitter (Square)		100 ps rms (typical)	•		
Ramp Symmetry		0% - 100%			
Linearity (Triangle, Ramp at 1 kHz, 1 Vpp, 100% Symmetry)	< 0.1% of peak output (typical)				



## Dual Channel Function/Arbitrary Waveform Generators

4060 Series

Model	4063, 4064 & 4065	
Pulse	4000, 4004 & 4000	
. 4.00	12	
Pulse Width	12 ns minimum, 100 ps resolution, 1,000,000 s max	
Rise/Fall Time	6ns – 6s <sup>(1)</sup> , 100 ps resolution	
Duty Cycle Range	0.0001 % to 99.9999 %	
Overshoot	< 3%	
Jitter (pk-pk)	< 100 ps rms (typical)	
Burst		
Waveform	sine, square, ramp, pulse, arbitrary (except DC)	
Туре	cycle (1 – 1,000,000 cycles), infinite, gated	
Start/Stop Phase	0 ° – 360 °	
Internal Period	$1  \mu s - 1000  s  \pm  1\%$	
Gated Source	external trigger	
Trigger Source	internal, external, manual	
Phase Offset		
Range	-360 ° – 360 °	
Resolution	0.1 °	
Trigger Characteristics		
Trigger Input		
Input Level	TTL compatible	
Slope	rising or falling, selectable	
Pulse Width	> 50 ns	
Input Impedance	> 5 kΩ, DC coupling	
Maximum Frequency	I MHz	
Input Latency	< 380 ns	
Trigger Output		
Voltage Level	TTL compatible	
Pulse Width	> 60 ns (typical)	
Output Impedance	50 Ω (typical)	
Maximum Frequency	1 MHz	
AM, FM & PM Modulatio	n Characteristics	
Carrier	sine, square, ramp, arbitrary (except DC)	
Source	internal, external	
Modulation Waveform	sine, square, ramp, noise, arbitrary (1 mHz – 50 kHz)	
AM Modulation Depth	0% - 120%, 0.1% resolution	
FM Frequency Deviation	0 – 0.5 x bandwidth. 1 mHz resolution	
PM Phase Deviation	0 – 360 °, 0.1 ° resolution	
ASK & FSK Modulation C	I.	
Carrier	sine, square, ramp, arbitrary (except DC)	
Source	internal, external	
Modulation Waveform	50% duty cycle square waveform (1 mHz – 1 MHz)	
DSB-AM Modulation Cha	·	
Carrier	sine, square, ramp, arbitrary (except DC)	
Source	internal, external	
Modulation Waveform	sine, square, ramp, noise, arbitrary (1 mHz – 50 kHz)	
PWM Modulation Charac	1	
	internal, external	
Source	<u> </u>	
Modulation Waveform	sine, square, ramp, arbitrary (except DC)	
External Modulation	- 4.5 V to + 4.5 V (max. width deviation)	
Duty Cycle Modulating Frequency	1 mHz – 50 kHz	

<sup>(1)</sup> depending on pulse width

c		
Waveforms	sine, square, ramp, arbitrary (except DC)	
Sweep Shape	linear or logarithmic, up or down	
Sweep Time	1 ms - 500 s ± 0.1%	
Sweep Trigger	internal, external, manual	
Inputs and Outputs		
Output Impedance	50 Ω, high impedance	
Sync Out	TTL compatible	
	$>$ 50 ns width, not adjustable 50 $\Omega$ (typical) output impedance	
	10 MHz max. frequency	
	± 5 V for 100% modulation	
Modulation In	$> 10 \text{ k}\Omega$ input impedance	
	max. voltage input: + 5 V	
External Clock	10 MHz ± 100 Hz, TTL compatible for	
In and Out	external unit synchronization	
Fut Tria/Cata/FSV/Puret	TTL compatible	
Ext Trig/Gate/FSK/Burst	max. voltage input: + 5 V	
Frequency Counter		
Measurement	frequency, period, positive/negative pulse width, duty cycle	
Measurement Range	100 mHz - 200 MHz	
Frequency Resolution	6 bits	
Voltage Range (non-modul	lated signal)	
<u> </u>	DC offset range: ± 1.5 VDC	
DC Coupling	$100 \text{ mHz} - 100 \text{ MHz}$ , $50 \text{ mVrms} - \pm 2.5 \text{ V}$ $100 \text{ MHz} - 200 \text{ MHz}$ , $100 \text{ mVrms} - \pm 2.5 \text{ V}$	
AC Coupling	1 Hz - 200 MHz, 100 mVrms - 5 Vpp	
Pulse Width/Duty Cycle	50 1/ 5 1/	
Voltage Range	50 mVrms – 5 Vpp	
Input Impedance	1 ΜΩ	
Coupling	AC, DC	
Trigger Level Range	-3 V to +1.8 V	
Environmental and Safe	ety	
Temperature	operating: 32 °F – 104 °F (0 °C – 40 °C) storage: -4 °F – 140 °F (-20 °C – 60 °C)	
Humidity	< 95° F (< 35 °C), ≤ 90 % RH 95 °F − 104 °F (35 °C − 40 °C), ≤ 60 % RH	
Altitude	operating: below 9,842 ft (3,000 m) storage: below 49,212 ft (15,000 m)	
Electromagnetic Compatibility	EMC Directive 2004/108/EC, EN61326:2006, EN61000-3-2:2006+A2:2009, EN61000-3-3:2008	
Safety	low voltage directive 2006/95/EC, EN61010-1:2001, EN61010-031:2002+A1:2008	
General		
Display	4.3" TFT-LCD display, 480 x 272	
Interfaces	USBTMC (standard), GPIB (optional), USB host port	
Storage Memory	10 instrument settings, 32 arbitrary waveforms	
AC Input	100 – 240 VAC ± 10%, 50 / 60 Hz ± 5%	
1	$100 - 120 \text{ VAC} \pm 10\%, 45 - 440 \text{ Hz}$	
	30 W max.	
Power Consumption		
Power Consumption Dimensions (W x H x D)	10.3" x 4.1" x 13.5" (261 x 105 x 344 mm)	
Dimensions (W x H x D)	10.3" x 4.1" x 13.5" (261 x 105 x 344 mm) 6.1 lbs (2.8 kg)	
· · · · · · · · · · · · · · · · · · ·	6.1 lbs (2.8 kg)	
Dimensions (W x H x D)	6.1 lbs (2.8 kg) <b>Three-Year Warrant</b> y	
Dimensions (W x H x D)	6.1 lbs (2.8 kg)	

